

Emergency Contact& Procedures

(North Dakota & Northern Minnesota)

Volunteers and other adults on the scene should:

- 1. ASSESS the scene.
- 2. CALL 9-1-1 for assistance.
- **3. CARE** for the injured person.
- **4. CHECK** and secure the area around the injured person to ensure safety.
- **5. KEEP** uninjured girls together with a responsible adult.
- **6. CONTACT one** of the following to report emergency:
- Regional Director: Rose Powell (C) (760) 317-7405
- VP of Member Services: Rochelle Rasmussen (C) (605) 359-3943
- 7. SPEAK ONLY TO AUTHORITIES.
- **8. REFER ALL MEDIA** (press, radio, TV) to: Jennifer Hoesing – Chief Development Officer (C) (605) 906-2871
- 9. MAKE NO STATEMENTS TO PRESS OR MEDIA.

Do not place blame or accept liability.

Emergency Contact& Procedures



(North Dakota & Northern Minnesota)

Volunteers and other adults on the scene should:

- 1. ASSESS the scene.
- 2. CALL 9-1-1 for assistance.
- **3. CARE** for the injured.
- **4. CHECK** and secure the area around the injured person to ensure safety.
- **5. KEEP** uninjured girls together with responsible adult.
- **6. CONTACT one** of the following to report emergency:
 - Regional Director: Rose Powell (C) (760) 317-7405
 - VP of Member Services: Rochelle Rasmussen (C) (605) 359-3943
- 7. SPEAK ONLY TO AUTHORITIES.
- **8. REFER ALL MEDIA** (press, radio, TV) to: Jennifer Hoesing Chief Development Officer (C) (605) 906-2871
- 9. MAKE NO STATEMENTS TO PRESS OR MEDIA. Do not place blame or accept liability.

Driver Information

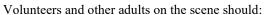
Driver Name				
Girl Scouts Dakota	Horizons Group/Troop	o#	(if applicable)	
City		State		
Group/Troop Emer	gency Contact			
Person				
Home	Work		Cell _	

Important

- Each driver should have a copy of these procedures, a Health and Permission Card for each girl riding in their vehicle, and a First Aid Kit.
- Separate cards on the next sheet.
- Carry one on your person and attach one to top of First Aid Kit. Make copies as needed.

Emergency Contact & Procedures

North Dakota & Northern Minnesota



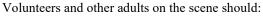
- **1. ASSESS** the scene.
- **2.** CALL 9-1-1 for assistance.
- **3.** CARE for the injured.
- **4.** CHECK and secure the area around the injured person to ensure safety.
- **5. KEEP** uninjured girls together with responsible adult.
- **6. CONTACT one** of the following to report emergency:
 - REG DIR: Rose Powell (C) (760) 317-7405
 - VP of Member Services: Rochelle Rasmussen (C) (605) 359-3943
- 7. SPEAK ONLY TO AUTHORITIES.
- **8. REFER ALL MEDIA** (press, radio, TV) to: Jennifer Hoesing – Chief Development Officer (C) (605) 906-2871
- 9. MAKE NO STATEMENTS TO PRESS OR MEDIA. Do not place blame or accept liability.

1101 S Marion Road, Sioux Falls, SD 57106 | 800.666.2141 Revised February 2022

Girl Scouts Dakota Horizons

Emergency Contact & Procedures

North Dakota & Northern Minnesota



- **1. ASSESS** the scene.
- **2.** CALL 9-1-1 for assistance.
- **3. CARE** for the injured.
- 4. CHECK and secure the area around the injured person to ensure safety.
- **5. KEEP** uninjured girls together with responsible adult.
- **6. CONTACT one** of the following to report emergency:
 - REG DIR: Rose Powell (C) (760) 317-7405
 - VP of Member Services: Rochelle Rasmussen (C) (605) 359-3943
- 7. SPEAK ONLY TO AUTHORITIES.
- **8. REFER ALL MEDIA** (press, radio, TV) to: Jennifer Hoesing – Chief Development Officer (C) (605) 906-2871
- 9. MAKE NO STATEMENTS TO PRESS OR **MEDIA.** Do not place blame or accept liability.

Girl Scouts Dakota Horizons 1101 S Marion Road, Sioux Falls, SD 57106 | 800.666.2141 Revised February 2022

Emergency Contact & Procedures

North Dakota & Northern Minnesota


Volunteers and other adults on the scene should:



- **1. ASSESS** the scene.
- 2. CALL 9-1-1 for assistance.
- **3.** CARE for the injured.
- **4. CHECK** and secure the area around the injured person to ensure safety.
- **5. KEEP** uninjured girls together with responsible adult.
- **6. CONTACT one** of the following to report emergency:
 - REG DIR: Rose Powell (C) (760) 317-7405
 - VP of Member Services: Rochelle Rasmussen (C) (605) 359-3943
- 7. SPEAK ONLY TO AUTHORITIES.
- **8. REFER ALL MEDIA** (press, radio, TV) to: Jennifer Hoesing – Chief Development Officer (C) (605) 906-2871
- 9. MAKE NO STATEMENTS TO PRESS OR MEDIA. Do not place blame or accept liability.

Girl Scouts Dakota Horizons 1101 S Marion Road, Sioux Falls, SD 57106 | 800.666.2141 Revised February 2022

Emergency Contact & Procedures



Volunteers and other adults on the scene should:



- **1. ASSESS** the scene.
- 2. CALL 9-1-1 for assistance.
- **3. CARE** for the injured.
- 4. CHECK and secure the area around the injured person to ensure safety.
- **5. KEEP** uninjured girls together with responsible adult.
- **6. CONTACT one** of the following to report emergency:
 - REG DIR: Rose Powell (C) (760) 317-7405
 - VP of Member Services: Rochelle Rasmussen (C) (605) 359-3943
- 7. SPEAK ONLY TO AUTHORITIES.
- **8. REFER ALL MEDIA** (press, radio, TV) to: Jennifer Hoesing – Chief Development Officer (C) (605) 906-2871
- 9. MAKE NO STATEMENTS TO PRESS OR **MEDIA.** Do not place blame or accept liability.

Girl Scouts Dakota Horizons 1101 S Marion Road, Sioux Falls, SD 57106 | 800.666.2141 Revised February 2022

